

SGX Europe Sp. z o.o. Building 11 Ligocka St. 103, 40-568 Katowice, Poland

T: +48 (0) 32 438 4778

E: sales.is@sgxsensortech.com www.sgxsensortech.com

# SGX-7NH3

Industrial Ammonia Sensor (Application : Fixed Gas Detectors)

#### PERFORMANCE

Range	0 – 100 ppm	
Output Signal	115 ± 45 nA/ppm	
Typical Baseline Range (pure air)	$\pm 1 \text{ ppm NH}_3 \text{ equivalent}$	
Linearity	Linear	
Response time (T <sub>90</sub> )	<40 s	
Maximum Overload	200 ppm	
Long-Term Output Drift	<20% per annum	
Recommended Load Resistor	10 ohms	
Repeatability	±10%	
Resolution	1 ppm	
Warranty	1 year	
Bias	No Bias	

# **OPERATING CONDITIONS**

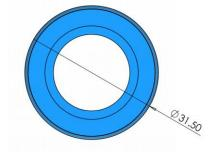
Temperature Range	-40°C to +50°C	
Operating Humidity	15 – 90% RH	
Pressure range	800 to 1200 mbar	
Operating Circuit	See Application Note 2	
Recommended Storage Temperature	0°C to 20°C	
Expected Operating Life	> 24 Months in Air	

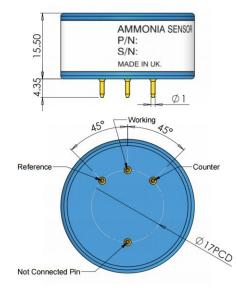
# **INTRINSIC SAFETY DATA**

Maximum at 2000 ppm	0.3 mA
Maximum o/c Voltage	1.3 V
Maximum s/c Current	<1.0 A

#### **PRODUCT DIMENSIONS**

All dimensions in mm All tolerances  $\pm 0.15$  mm





## **IMPORTANT NOTES**

- All performance is based on conditions at 20°C, 50% RH and 1 atm, using SGX recommended circuitry.
- Sensor performance is temperature dependant; please contact SGX for temperature performance other than 20°C.
- Do not solder to the connector pins as this may damage the sensor and thereby invalidate the warranty.
- Details on recommended connector pins can be found in the Frequently Asked Questions within the Gas Sensor section of the SGX website.
- This device is designed to be RoHS compliant.

Whilst SGX has taken care to ensure the accuracy of the information contained herein it accepts no responsibility for the consequences of any use thereof and also reserves the right to change the specification of goods without notice. SGX accepts no liability beyond the set out in its standard conditions of sale in respect of infringement of third party patents arising from the use of SGX products in accordance with information contained herein. In case of modification of the product, SGX disclaims all liability.



SGX Europe Sp. z o.o. Building 11 Ligocka St. 103, 40-568 Katowice, Poland

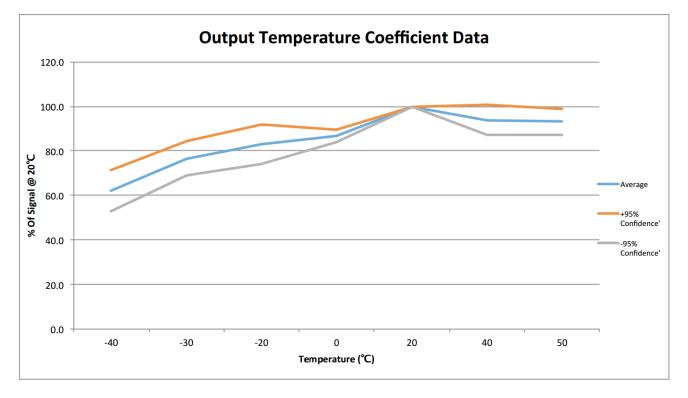
E: sales.is@sgxsensortech.com www.sgxsensortech.com

#### **CROSS-SENSITIVITY DATA**

GAS	CONCENTRATION	SGX-7NH3
Hydrogen Sulfide	15 ppm	<30 ppm
Sulfur Dioxide	20 ppm	-6 ppm
Hydrogen	100 ppm	0 ppm
Nitric Oxide	35 ppm	0 ppm
Carbon Monoxide	500 ppm	0 ppm
Nitrogen Dioxide	20 ppm	-25 ppm

Note: This table is for reference only and are typical values. Cross Sensitivities may not be linear and should not be scaled. Calibration should be carried out with the actual gas at a known concentration.

## TEMPERATURE



## POISONING

SGX sensors are designed to operate in a wide range of harsh environments and conditions. However it is important that exposure to high concentrations of solvent vapours is avoided, both during storage, fitting into instrument and operation. When using sensors on printed circuit boards (PCBs), degreasing agents should be used prior to the sensor being fitted.